A PRACTICAL HANDBOOK OF PANCHAKARMA PROCEDURES

CHIEF EDITOR

Prof. G.S. Lavekar

Director General Central Council for Research in Ayurveda and Siddha, New Delhi

CONTRIBUTORS

Dr. T.V. Menon

Ex. Assistant Director (Ayurveda) Incharge Central Research Institute (Ayurveda), Cheruthuruthy

Dr. (Mrs.) Bharti

Assistant Director (Ayurveda) Central Research Institute (Ayurveda), New Delhi



CENTRAL COUNCIL FOR RESEARCH IN AYURVEDA AND SIDDHA
Department of AYUSH, Ministry of Health & Family Welfare
Government of India
New Delhi - 110058

www.ccras.nic.in

Blank

A PRACTICAL HANDBOOK OF PANCHAKARMA PROCEDURES

EDITORS

Dr. M.M. Padhi

Deputy Director (Technical), CCRAS, New Delhi

Dr. Sharda Ota

Research Officer (Ayurveda), CCRAS, New Delhi

Dr. M.M. Sharma

Research Officer (Ayurveda), CCRAS, New Delhi

Dr. B. Venkateshwarlu

Research Officer (Ayurveda), CCRAS, New Delhi

REVIEWED BY

Dr. Bheema Bhat

HOD, Ayurveda Department, Holy Family Hospital, New Delhi

Vd. R.S. Sharma

Asso. Professor & Head, Department of Panchakarma, N.I.A., Jaipur

Dr. Nandini K. Kumar

Consultant, Division of Basic Medical Sciences, ICMR, New Delhi

Dr. S.C. Mahapatra

Professor, Department of Physiology, AIIMS, New Delhi

Publisher

Central Council for Research in Ayurveda and Siddha

Department of AYUSH, Ministry of Health and Family Welfare Government of India

J.L.N.B.C.E.H.Anusandhan Bhavan, 61-65, Institutional Area Opp. D-Block, Janakpuri, New Delhi – 110058 E-mail: dg-ccras@nic.in, Website: www.ccras.nic.in

ISBN: 978-81-907420-9-2

© Central Council for Research in Ayurveda and Siddha, New Delhi 2009

Reprint 2010

Cover Photograph: Nasya & Shirodhara

Cover Page Designed by: Dr. M.M. Sharma & Mr. Upendra Singh

Printed at: Pearl Offset Press Pvt. Ltd., 5/33, Kirti Nagar Industrial Area, New Delhi - 110 015

Tel. 011-25159312, 41424700, 41424800

PREFACE

Practical handbook of Panchakarma Procedures is a brief knowledge of various Panchakarma procedures followed in different parts of the country. It also includes some of the common therapeutic procedures popular in Kerala. Panchakarma therapy is an integral part of Ayurvedic treatment. All the learned scholars of Ayurveda since beginning to the present era have highly appreciated the importance and therapeutic efficacy of Panchakarma therapy. The description of Panchakarma is found to be popular in Ayurvedic classics viz Charaka Samhita, Sushruta Samhita, Ashtanga Hridayam, Ashtanga Samgraha, Sharngadhara and Vanga Sena etc. Classical Panchakarma includes Vamana, Virechana, Anuvasana Basti, Niruha Basti and Nasya, which require more attention and care from the physician. The procedures are also time taking. Due to these facts some of the physicians developed easier techniques with better therapeutic effects. These procedures were popular in India sometime ago but now they are becoming popular all over the world.

This book deals with the commonly practiced, popular Panchakarma procedures minutely in simplified form for the benefit of students and Ayurvedic practitioners. It has been tried to give the material requirements, names and doses of commonly used medicines with administration time, indications and contraindications with necessary photographs. The assessment of minimum required manpower in various procedures has also been done. This book also recommends space and staff requirements for a model Panchakarma unit. Textual references are also given wherever possible.

I appreciate Dr. M.M. Sharma, Dr. B.S. Sharma, Mr. Upendra Singh & Mr. Narender Singh from publication section for their tireless efforts in bringing out this publication.

I hope that this handbook will serve as a ready reckon document for students, practitioners, academicians, research scholors, scientists and certainly help to establish a good Panchakarma center for better health care services.

Place: New Delhi

(Prof. G.S.Lavekar) Director General CCRAS

Blank

anchakarma promotes health in diseased as well as healthy

Caraka Siddhi Sthana 1/53

1/53

Blank

INDEX

S.No.	Index	Pages
1	Introduction	1
2	Snehana (Oleation)	5
3	Swedana (Sudation)	8
4	Vashpa Sweda (Steam Bath)	10
5	Vamana (Therapeutic Emesis)	15
6	Virechana (Therapeutic Purgation)	20
7	Vasti (Medicated Enema)	24
8	Nasya (Nasal Insufflations)	32
9	Abhyanga (Massage)	36
10	Kaya Seka (Pizhichil)	41
11	Shashtika Shali Pinda Sweda (Navarakizhi)	45
12	Avagaha Sweda (Sitz Bath)	50
13	Upanaha (Poultice)	53
14	Patra Pinda Sweda	55
15	Churna Sweda	59
16	Shirodhara	61
17	Shirolepan	65
18	Shiro Vasti	67
19	Kati Vasti	71
20	Uro Vasti	74
21	Akshi Tarpana	77
22	Pashchat Karma (Post operative regiman)	80
23	List of essential equipments required for setting up of a Panchakarma Theatre	81

24	Medicines commonly used in Panchakarma Therapy	83
25	Annexure-I, Specifications of Panchakarma Theatre	86
26	Annexure-II, Staff required for Panchakarma Speciality Centre	87
27	Some important Panchakarma Centres in India	88
28	Acknowledgement	89

INTRODUCTION

Ayurveda, the Indian System of Medicine, has been in vogue from times immemorial to impart natural healing for various ailments. The system was nurtured by ancient scholars on the basis of sound underlying philosophy, oriental methodology and practices prevalent in that era. This system is believed to be quite safe and free from side effects as it is more close to nature.

Ayurvedic treatment comprises of two major parts viz. Samshodhana Chikitsa (Biocleansing therapy) and Samshaman Chikitsa (Pacifying therapy). Samshaman Chikitsa consists of conservative treatment like Langhana, Pachana, drug administration etc. Samshodhana Chikitsa envisages Panchakarma treatment which is basically a Bio-cleansing regimen intended to eliminate the toxic elements from the body and thereby enhances the immunity of the body. Samshodhana Chikitsa is considered superior to Samshamana Chikitsa as the chances for recurrence of the disease so treated are remote.

Panchakarma increases the acceptability of body to various therapeutic regimens like Rasayana (Rejuvenation) and Vajikarana (Aphrodisiac). Thus, Panchakarma therapy is believed to impart radical elimination of disease causing factors and maintain the equilibrium of Doshas. Five fold measures² comprehended as Panchakarma are:

- 1. Vamana (Therapeutic Emesis)
- 2. Virechana (Therapeutic Purgation)
- 3. Anuvasana (Medicated Oil Enema)
- 4. Asthapana (Medicated Decoction Enema)
- 5. Nasya (Nasal Insufflations)

Description of these five procedures is available in *Charaka Samhita Kalpa Sthana*, *Shusruta Samhita Chikitsa Sthana* and *Ashtanga Hridaya Sutra Sthana*. *Vagabhatta* in *Ashtanga Hridaya* has enumerated five types of *Samshodhanas*³ *i.e.*

[ो] दोषाः कदाचित् कुप्यन्ति जितालंघनपाचनैः। जिताः संशोधनैर्येत्तु न तेषां पुनरुद्भवः ।। (च. सू . 16/20)

² वमनं रेचनं नस्यं निरुहष्चानुवासनम् । एतानि पंचकर्माणि कथितानि मुनीष्वरैः ।। (षा. उ. 8/70)

यदीरयेद्धहिर्दोषान् पंचधा शोधनंच तत्।
 निरूहो वमनं कायशिरोरेकोऽस्रविस्रुतिः। (अ. हृ. सू. 14/5)

- 1. Niruha
- 2. Vamana
- 3. Virechana
- 4. Nasya
- 5. Raktamokshana

Prior to these five *Pradhan Karmas* (main procedures), *Purva Karma* (preparatory measures) given to the patient are:

- Pachana (Ama Pachana or digestive & Deepana or appetiser medicines like Shunthi Kwatha may be given)
- Snehana (Oleation) and
- Swedana (Sudation).

After the main procedures, *Pashchat Karma (Samsarjana Krama)*, a special diet and life regimen is advocated as post operative measures. *Panchakarma* therapy plays a definite role in the management of diseases especially of neuromuscular, rheumatological and gastrointestinal origin. In addition to this *Panchakarma* procedures are utilized for the purpose of preservation, maintenance and conservation of health and the promotion of longevity.

Based on Ayurvedic principles and own experiences, the Ayurvedic scholars in South India have modified certain techniques/ procedures according to *Dosha*, *Prakriti* (body constitution), *Kala* (season), drug availability etc. and found them quite effective. Later on, these procedures got popularized as *Keraliya* specialities of *Panchakarma* which are extensively practiced in India and abroad as main procedures. *Shashtika shali pinda sweda*, *pizhichil*, *Shirovasti*, *shirodhara*, *shirolepana* are some of these practices. These procedures are specialized varieties of *Snehana* and *Swedana* which have more nutritive/ nourishing effect than bio-cleansing or depleting effect.

With the spread of Buddhism to the southern parts of India, Ayurvedic treatment got popularized as it was practiced in the monasteries. After the decline of the Buddhism, many of these monasteries were converted to temples and the practice of Ayurvedic treatment through these temples still continues in Kerala. One such example is Tiruviza of Allappy Distt. of coastal area where *Vamana* procedures are done daily. *Panchakarma* procedures were not confined to the higher societies only. Rather lower classes of the society also contributed to the promotion, progress and development of these specialized techniques. Due to this fact, modified techniques of *Panchakarma* treatment developed in Kerala, unlike North India. With the modernization and globalization of Ayurveda, more and more people are showing interest in these treatment procedures due to their effectiveness in addition to the conventional *Panchakarma* practices. Physicians from other parts of the country and the western world wish to acquire this knowledge.

This *Practical Handbook of Panchakarma Procedures* is written with a view to impart simple and basic knowledge of these procedures to the learners. It has also been tried to put the textual references wherever possible and to give the photographs of different procedures.

However, before administration of *Panchakarma* procedures, one must carefully select, assess and prepare the patient explaining all the procedures to be followed. The doses of drugs, *vegas* and frequency of procedures may vary according to condition of the patient and / or severity of the disease. While undergoing procedures, it is duty of the physician to assess the patient's strength, constitution, age, season, disease stage and other relevant factors⁴.

The Samshodhana Chikitsa (Bio-cleansing therapy) of Ayurveda, which includes Panchakarma treatment, basically intends to eliminate the toxic elements from the body and thereby enhances the immunity of the body. The toxic products of body metabolism can be broadly divided into water soluble, fat soluble and volatile substances. The volatile substances like carbon-di-oxide can easily be removed from the body through lungs. While there are number of mechanisms available to get rid of the water soluble toxic materials through kidney, sweat and other body secretions, removal of fat soluble toxic materials is very difficult and only liver can play a small role. Hence it is likely that, there would be accumulation of fat soluble toxic products in the body. Liberal use of oil and ghee in various Panchakarma procedures makes it possible to eliminate these toxic products. In modern day medicine, we understand that molecules moves from higher concentration to lower concentration when separated by a diffusible membrane. The skin and the mucous membrane provide an excellent opportunity for this maneuver. While skin of an average adult only provides a surface area of less than 2 square meters, the gastrointestinal tract is many meters long with a highly permeable mucous membrane. The mucous membrane of gut has many folds and projections in the form of villi and microvilli, which help to increase the total exchange area, equivalent to a tennis court. Various Panchakarma procedures like. Vamana (Therapeutic Emesis), Virechana (Therapeutic Purgation) and Anuvasana (Medicated Oil Enema) use oil liberally, there by removing toxic fat soluble

⁴

दूष्यं देशं बलं कालमनलं प्रकृतिं वयः ।
 सत्त्वं सात्म्यं तथाऽऽहारमवस्थाश्च पृथग्विधाः ।।
 सूक्ष्मसूक्ष्माः समीक्ष्येषां दोषौषधनिरूपणे।
 यो वर्तते चिकित्सायां न स स्खलित जातुचित् ।। (अ० हृ० सू० 12/67-68)

waste materials. Prior to the five *Pradhan Karmas* (main procedures), *Purva Karma* (preparatory measures) i.e. *Bahya Snehana* (External oleation) and *Sarvanga Swedana* (Whole Body Sudation) are given to the patient. These procedures further helps in removing toxic materials from the body. *Swedana* procedure using hot steam increases the local skin blood flow there by enhancing the exchange process. It is known that the fat soluble toxic substances are stored in the body fat. Fat in human body is largely located below the skin and inside abdomen around the mesentery of the gut. During various *Panchakarma* procedures, exposure of skin and gut mucous membrane (which are very close to the fat stores) to a large quantity of oil seems to be a logical and ideal procedure. Repetition of these procedures over several days will largely remove the toxic wastes by concentration gradient. The *Ayurvedic* medicines added to the oil might give additional benefits.

One of the important features of these procedures is the safety and easiness by which these can be administered without any major side effects. Although the practitioners of modern system of medicine do realize the individual variations in patient population suffering from the same disease, most of them fail to appreciate these variations in practice. In *Ayurvedic* practice of *Panchakarma*, *Dosha* (humoral factors), *Prakriti* (body constitution), *Kala* (season), drug availability etc. are always of prime concern.

SNEHANA (OLEATION)

Snehana stands for lubrication of body systems by the administration of fatty substances internally and externally. Snehapana (internal administration of Sneha) is an important preparatory procedure for Panchakarma. Four types of Snehana dravyas are mentioned in the classics viz. Ghrita (Ghee), Taila (Oil), Vasa (Fat) and Majja (bone marrow). Out of these Ghrita is considered as the best⁵.

Snehana (Oleation) includes:

- Abhyantara Snehana (Internal Oleation)
- Bahya Snehana (External Oleation)

Abhyantara Snehana is again classified into Achchha Pana and Vicharana. Achchha Pana is the oral intake of medicated or non medicated Sneha (Ghee / oil) without mixing with food or other medicinal preparations and used for the purpose of softening and lubricating of body tissues prior to the Shodhana therapy.

Material required:

- Medicated ghee or oil according to the requirement
- Measuring glass
- Hot water for drinking (boiled with *Shunthi+Dhanyaka*)

Medicines commonly used:

- Indukanta Ghrita
- Mahatiktaka Ghrita
- Sukumara Ghrita
- Dhanwantara Taila
- Ksheera Bala Taila etc.

Man Power:

Ayurvedic Physician : 1Attendant/ Nurse : 1

सर्पिस्तैलं वसा मज्जा सर्वस्नेहोत्तमा मताः।
 एषु चैवोत्तमंसर्पिः संस्कारस्यानुवर्तनात्।। (च.सू. 13/13)

Procedure for Snehapana:

Agnibala (digestive power) may be assessed in the patient prior to Snehapana, so as to assess the dose of Sneha dravya (unctuous substance) (Hrisva/mild, Madhyama/medium, Uttama/high). For the patient with unknown doshas, agni etc. one may start with Hrasiyasi matra⁶ (which is digested within two yamas/hours).

The patient who is intended to under go *Snehapana* is to take the *Sneha* in the early morning (within 15 minutes of sunrise) in the prescribed dose based on his *Agnibala* (digestive capacity), nature of disease, condition of body etc. The usual dosage is between 50 to 75ml for *Ghrita* and 30 to 50 ml for *Taila* on the first day. The dose for the next day should be fixed after assessing the time taken for digestion. Hot water boiled with a piece of *Shunthi* (dry ginger) + *Dhanyaka* (dry coriander seeds) is given in small doses to enhance the digestion (*Deepana, Pachana*).

Snehapana (internal adminisration of unctuous substance) may be continued till *Samyaka Snigdha Lakshanas*⁷ (symptoms of desired effect) are observed and usually it is obtained within 3 to 7 days⁸.

Usual practice of increasing order of *Snehapana* dosage:

First day : 50ml
Second day : 100ml
Third day : 150ml
Fourth day : 200ml
Up to 7th day : 350ml

Indications9:

- Swedya, Samshodhya (Persons eligible for sudation and biocleansing procedures)
- Ruksha Sharira (Roughness in the body)
- *Nithyamadya* (Alcoholic)
- Krisha (Emaciated)
- *Timira* (Premature cataract)

```
    द्वाभ्यां चतुर्भिरष्टाभिर्यामैर्जीर्यन्ति याः क्रमात्।।
    हस्वमध्योत्तमा मात्रास्ताभ्यश्च ह्रसीयसीम्।
    कल्पयेद्वीक्ष्य दोषादीन् प्रागेव तु ह्रसीयसीम्।। (अ. हृ. सू. 16/17-18)
```

- वातानुलोम्यं दीप्तोऽग्निर्वर्चः स्निग्धमसंहतम्।
 मार्दवं स्निग्धता चांगे स्निग्धानामुपजायते।। (च॰ सं॰ सू॰ 13/58)
- 8 स्नेहनस्य प्रकर्षो तु सप्तरात्रत्रिरात्रकौ। (च. सं. सू. 13/51)
- श्वेद्यसंशोध्यमद्यस्त्रीव्यायामासक्तचिन्तकाः।
 वृद्धबालाबलकृशा रूक्षाः क्षीणास्ररेतसः।।
 वातार्तस्यन्दतिमिरदारुणप्रतिबोधिनः स्नेह्याः। (अ. हृ. सू. 16/5-6)

- Vatarogas (Neuromuscular disorders)
- Kasa (Cough)
- Shwasa (Dyspnoea)
- Hikka (Hiccough)
- Swarabheda (Hoarseness of voice), etc.

Contraindications¹⁰:

- Sthoola (Obese)
- Kaphaja Vikaras (Kapha disorders)
- Atisara (Diarrhoea)
- *Raktapitta* (Bleeding disorders) etc.

Regimen during Snehapana:

- Rest
- Avoid day sleep
- Take Rice gruel after feeling hungry (when consumed *Sneha* is digested).

Complications and management:

- Indigestion
- Vomiting
- Nausea
- Anorexia
- Headache
- Constipation etc.

In such conditions, *Snehapana* should be discontinued and fasting, *Deepana* (Stomachic), *Pachana* (Digestive) drugs may be given based on the patient/ disease condition.

Scientific observation¹¹:

Oleation pacifies *Vata*; lubricates and softens the *Doshas*. It improves digestion, regularizes bowels, improves the strength and complexion and prevents premature ageing.

N. B. After completing *Snehana* (oleation), *Swedana* (sudation) is to be carried out (1-3 days) based on the patient/ disease condition.

न त्वितमन्दाग्नितीक्ष्णाग्निस्थूलदुर्बलाः।
 ऊरुस्तम्भातिसारामगलरोगगरोदरैः।
 मूर्च्छाच्छर्द्यरुविश्लेष्मतृष्णामद्यैश्च पीडिताः। (अ. ह. सू. 16/6-7)

वीप्तान्तरग्निः परिशुद्धकोष्ठः प्रत्यग्रधातुबलवर्णयुक्तः। दृढ्वेन्द्रियो मन्दजरः शतायुः स्नेहोपसेवी पुरूषो भवेत्तु।। (स. सं. चि., 31/56)

SWEDANA (Sudation)

Swedana is a process to induce sweating (sudation) artificially in a patient/volunteer who has already undergone Snehana. Swedana is of four types¹² –

- (i) Tapa Sweda
- (ii) Ushma Sweda
- (iii) Upanaha Sweda
- (iv) Drava Sweda

Snehana and Swedana constitute Poorvakarmas. The patient is given Snehapana for 3-7 days depending upon the appearance of fat in stool which is considered as the end point of Snehana. Snehana is followed by Swedana and Swedana in turn is followed by Vamana procedure

Types of Swedana (on the basis of induction of heat):

- 1. Thermal (Sagni Sweda)-13
- 2. Non Thermal (Niragni Sweda)-10

Types of Swedana (on the basis of application of heat):

- 1. Local (Ekanga Sweda)
- 2. General (Sarvanga Sweda)

Types of Swedana (on the basis of nature of heat):

- 1. Moist heat (Snigdha Sweda)
- 2. Dry heat (Rooksha Sweda)

Types of Swedana (on the basis of intensity of heat):

- 1. High Sweat (Maha Sweda)
- 2. Medium Sweat (*Madhyama Sweda*)
- 3. Low Sweat (*Durbala Sweda*)

General features of Swedana Dravyas:

The medicines which produce *Sweda* are generally having properties like: *Ushna/*warm, *Tikshna/* sharp, *Sara/*slimmy, *Snigdha*, *Sukshma/*sub, *Rooksha/*rough, *Sthira/*stable, *Drava/*liquid, *Guru/*heavy.

¹² स्वेदस्तापोपनाहोष्मद्रव भेदाच्चतुर्विधः (अ. हृ. सू., 17/1)

Indications of Swedana:

According to Charaka, Swedana relieves:

- Stiffness (Stambha)
- Heaviness (Gourava)
- Cold (*Sheeta*)

Stambha Gourava Sheetaghnam Swedanam Swedakarakam

Stambhanam Stambhayati yat gatimantam chalam dhruvam

(Carak Sutra-22/11)

Indications of Swedana: 13

- Following Snehana
- Stiffness of the body
- Pain
- Cold
- Heaviness
- Dryness
- Deranged Vatadosha/ Obstruction to Mala/stool, Mutra/urine and Shukra/semen
- Prior to Panchakarma Procedures, as a Poorvakarma
- Swedana is given to even infants by using warm hands¹⁴

Contra indications of Swedana:

- Dagdha (Burnt)
- *Vishapeeta* (Poisoned)
- *Madyapeeta* (Alcoholic)
- *Trishita* (Thirsty/dehydrated)
- Nidranasha (Insomnia)
- *Chhardi* (Vomiting)
- *Raktapitta* (Bleeding disorders)
- *Hridaya Rogas* (Cardiac Diseases)

प्रतिश्याये च कासे च हिक्काश्वासेष्वलाघवे। सर्वागेषु विकारेषु स्वेदनं हितमुच्यते।। (च. सू. 14/20-24)

¹⁴ जन्मप्रभृति बालानां स्वेदमष्टविधं हितम्।। (का. सू., 23/25)

VASHPA SWEDA (STEAM BATH)

This is a kind of sudation by which medicated steam is applied to the patient's body for a certain period of time to get perspiration. It removes stiffness, heaviness and coldness from the body¹⁵.

For this purpose *Vashpa Sweda Yantra* (A steam-bath chamber) is required. Medicinal herbs /decoction is kept boiling in the *Vashpa Sweda Yantra* from where the steam is generated and applied all over the body or any specific part through a tube or pipe. The patient is advised to lie down inside the steam chamber after massage with warm oil (20°-22°C). A thick cotton sheet may be used to cover the body to get proper perspiration.

Material and Equipments:

- Medicated *kwathas* (Decoction)
- Suitable oil for massage (Mahanarayana Taila, Dhanwantara Taila etc.)
- Vashpa Sweda Yantra/ Steam Chamber
- Bed-sheet
- Cloth
- Towel etc.

Medicated Kwathas (Decoction):

- Usually *Dashamoola* is used:
- Bilwa (Aegle marmelos)
- Agnimantha (Premna integrifolia)
- Shyonaka (Oroxylum indicum)
- Patala (Ptereospermum suaveolens)
- Gambhari (Gmelina arborea)

उष्मा तूत्कारिकालोष्टकपालोपलपांसुभिः । पत्रभंगेन धान्येन करीषसिकतातुषैः ।। अनेकोपायसन्तप्तैः प्रयोज्यो देशकालतः । शिग्रुवारणकैरण्डंकरंजसुरसार्जकात् ।। (अ० ह० सू० 17/6-7) वातिकोत्तर वातिकानां पुनर्मूलादीनां उत्क्वाधैः सुखोष्णैः कुंभीर्वर्षुलिकाः प्रनाडीर्वा पूरियत्वा यथार्हसिद्ध स्नेहाभ्यक्तं गात्रं वस्त्रावच्छन्नं परिषेचयेदिति परिषेकः ।। (धाराकल्प-2)

- Brihati (Solanum indicum)
- Kantakari (Solanum xanthocarpum)
- Gokshura (Tríbulus terrestris)
- Shaliparni (Desmodium gangeticum)
- Prishniparni (Uraria picta)
- Tulasi (Ocimum sanctum)
- Nirgundi (Moola / patra) (Vitex negundo)
- Eranda Moola (Ricinus communis), may also be used.

Oils for massage:

- Mahanarayana Taila
- Rasnadi taila
- Nirgundi taila
- *Dhanwantara taila* etc.(as indicated by physician)

Man power:

Ayurvedic PhysicianMasseur1

Mode of administration/ procedure:

Patients are to be massaged properly with suitable oil for 30-45 minutes all over the body. Then the patient is advised to lie down inside the *Vashpa Sweda Yantra* and cover the body with a blanket. Patient is to remain inside the *yantra* for 15-20 minutes or till he gets proper perspiration (*Samyakswinna Lakshana*¹⁶). Prior to *Virechana* it is recommended for 3 days and for *Vamana* one day. At the end of the procedure, patient may come out of the chamber and the sweat is wiped off with a towel. Bath is advised with luke warm water according to the physician's choice

Indications¹⁷:

Neuro muscular disorders - Hemiplegia, Paraplegia, sciatica etc.

¹⁶ शीतशूलव्युपरमे स्तम्भगौरवनिग्रहे। संजाते मार्दवे स्वेदे स्वेदनाद्विरतिर्मता।। (च. सं. सू. 14/13)

¹⁷ श्वासकासप्रतिश्यायहिध्माध्मानविबन्धिषु । स्वरभेदानिलव्याधिश्लेष्मामस्तम्भगौरवे । स्वेदं यथायथं कुर्यात्तदौषधविभागतः । । (अ. ह. सू. 17/25-27)

Rheumatological problems - Rheumatoid arthritis, Osteoarthritis, Post fracture stiffness of joints etc.

Rejuvenation therapy

Contraindications¹⁸:

Visarpa - Erysipelas Timira - Cataract

Madhumeha - Diabetes MellitusRaktapitta - Bleeding disorders

Atisara - Diarrhoea

Possible Complications and management:

Fainting - Sprinkle cold water on the face, apply suitable oil, *Drakshadi kwatha*

internally can be given.

Burns - Apply Madhu (Honey), Ghrita (Ghee), Ghritakumari (Aloe vera) and

other suitable treatment.

Dietary regimen:

Light (liquid or semisolid) diet is advised throughout the procedure.

Scientific explanation 19:

Swedana liquefies the deranged Doshas/metabolic wastes and facilitate to bring them to Koshtha, (alimentary canal or Central part of the body) where they can be expelled out by subsequent Panchakarma procedures.

¹⁸ न स्वेदयेदतिस्थूलरूक्षदुर्बलमूर्च्छितान्।।

स्तम्भनीयक्षतक्षीणक्षाममद्यविकारिणः तिमिरोदरवीसर्पकुष्ठशोषाढ्यरोगिणः।। पीतद्ग्धदिधस्नेहमधून कृतविरेचनान्। भ्रष्टदग्धगृदग्लानिक्रोधशोकभयार्दितान्।।

(अ. ह. स्. 17/21-23)

19 स्नेहिक्लन्नाः कोष्ठगा धातुगा वा, स्त्रोतोलीना ये च शाखास्थिसंस्थाः। दोषाः स्वेदैस्ते द्रवीकृत्यत्य कोष्ठं नीताः सम्यक् शुद्धिभिर्निर्ह्वियन्ते।।

(अ0 ਵ਼0, स੍0 17 / 29)



BAHYA SNEHANA



VASHPA SWEDA



VASHPA SWEDA



VASHPA SWEDA

VAMANA (THERAPEUTIC EMESIS)

Vamana means to induce vomiting; it is a bio-cleansing measure meant for the elimination of *doshas* (mainly *Kapha*) accumulated in the upper gastro intestinal tract (*Amasaya*)²⁰. *Vamana* is a treatment of choice in *Kaphaja* disorders²¹.

Materials and Equipments:

• Comfortable seat (Arm chair) (Vamana Peetha) : 1

• Bucket : 1

• Vessels : 3

[Mug, Glass, bowl, towels, B.P.Instruments, Weighing Scale, ECG Machine, Thermometer, Measuring Glass etc.]

Vamana Yoga (Formulation to indule vomiting):

Ingredients in approx. quantities:

• Vacha (Acorus calamus) powder : 2 gm

• Madanaphala (Randia dumatorum) powder : 4 gm

• Rock Salt : 5 gm

Madhu (Honey) : 15 ml

Others:

Medicated oil for application on chest, back, abdomen : 100 ml
 (Mahanarayan Taila, Ksheerabala Taila, Chandanbala Taila, Lakshadi Taila, Dhanwantara Taila etc. may be used according to Dosha and disease).

• Milk : 1.5 ltr.

• *Madhuyashthi Kwatha* (Decoction of *Glylirrhiza glabra*) : 1.5 ltr.

• Lavanodaka (Salted water) : 1.5 ltr.

20 तत्रदोषहरणं ऊर्ध्वभागं वमनसंज्ञकम् (च. क. 1/4)
श्लेष्मणो विधिना युक्तं तीक्ष्णं वमन विरेचनम् । (अ. हृ. सू. 13/10)
अपक्वं पित्तश्लेष्माणं बलादूर्ध्वं नयेतु यत् ।
वमनं तिद्घ विज्ञेयं मदनस्यफलं यथा ।। (शा. प्रथम खण्ड 1/84)

21 कफे विदध्याद्धमनं संयोगे वा कफोल्वणे ।
तद्वद्विरेचनं पित्ते । विशेषेण तु वामयेतु । (अ. हृ. सू. 18/1)

Man Power:

Ayurvedic Physician
Masseur
Attendant
1
2

Mode of drug administration/ procedure:

The patient is to be prepared for *Vamana* by performing *Purvakarma* properly as indicated and is prescribed to take *Kaphotklesha dravyas* like fish, *masha* (black gram), *payasam* (rice cooked in milk with ghee) etc. on the previous day of *Vamana*.

Vamana is to be conducted in the morning preferably between 7 to 8 A.M. If the patient is on empty stomach, Yavagu (specific type of rice preparation made from 1:6 ratio of rice and water) with ghee may be given before performing the Vamana²². After Snehan and Swedana, the patient is to be advised to sit comfortably in a chair (Vaman peetha). Afterwards mixture of milk or Madhuyashthi Kwatha (Vamanopaga dravya) is to be given full stomach. Vacha powder with honey is given to lick in between. At the last sip of the decoction Madanaphala powder with honey is given to be licked.

The medicines for *Vamana* should be administered in proper quantity, according to the age, strength, constitution, season etc. Usually, *Vamana* starts within 10-15 minutes after giving the medicine. While the patient is vomiting, masseur should massage back and chest in upward direction. To stimulate the urge for the bouts of vomiting, warm water mixed with *Saindhava* (*Lavanodaka*) or milk should be given repeatedly. Assessment criteria of *vamana* procedure are elaborately mentioned in the classics²³. Usually the fluid comes out. within 48 minutes. If not vomited out the pharynx may be gently irritated with a finger or *Kamalanala* (stem of lotus).

Vegas (bouts) of Vamana: 24

According to No. of bouts (Vegas) Vamana may be classified into-

• Jaghanya Vamana/mild emesis – 4 vegas (bouts)

²² अथ च्छर्दनीयमातुरं द्वयहं त्र्यहं वा स्नेहस्वेदो। इत्येष सर्वश्छर्दनयोगविधिः।। (च. सं. क. 1/14)

²³ पित्तावसनं वमनं विरेकार्द्धं कफान्तं च विरेकमाहु। द्वित्रान् सविद्कानपनीय वेगान् मेयं विरेके व्रमने तु पीतम्।। (अ॰ हृ॰ सू॰ 18/32)

[्]व जघन्यमध्यप्रवरे तु वेगाश्चत्वार इष्टा वमने षडष्टौ। (च .सि. 1/13) (अ. ह. सू. 18/31)

- *Madhyama Vamana*/Moderate emesis 6 *vegas* (bouts)
- Pravara Vamana/Excellent emesis 8 vegas (bouts)

Post Vamana regimen:

When *Samyak yoga*²⁵ (appropriateness) of *Vamana* is observed the patient should clean his mouth and face with warm water and *Dhumapana* (medicated smoking) with the prescribed drugs e.g. *Haridra* (*Curcuma longa*) is to be performed. In the evening, the patient may be instructed to take hot water bath. When the patient is having good appetite, *Samsarjana krama*²⁶ (Controlled diet and lifestyle) is to be followed. Semi solid diet preferably rice gruel may be given.

Indications²⁷:

• Gastric problems - *Amlapitta* (Acid peptic disorders), indigestion etc.

• Respiratory diseases - Kasa (Cough), Shwasa (bronchial Asthma)

Other diseases - Such as Madhumeha (Diabetes), Unmada (Schizophrenia),
 Peenasa (Sinusitis), Kushtha (Skin diseases), Granthi
 (Tumour), Shlipada (Filariasis)

Contraindications²⁸:

- Acute peptic ulcer
- Atikrisha (Emaciated body)
- *Bala* (Children)
- *Vriddha* (Old age)

अवाम्या गर्भिणी रूक्षः क्षुघितो नित्यदुःखितः।। बालवृद्धकृशस्थूलहृद्रोगिक्षतदुर्बलाः। प्रसक्तवमथुप्लीहितिमिरक्रिमिकोष्ठिनः।। उर्ध्वप्रवृत्त्तवाखस्रदत्तबस्तिहतस्वराः। मूत्राघात्युदरी गुल्मी दुर्बमोड्त्यग्निरर्शसः।। उदावर्तभ्रमाष्ठीलापार्श्वरूग्वातरोगिणः। ऋते विषगराजीर्णविरूद्धाभ्यवहारतः।। (अ. हृ. सृ. 18/3-6)

²⁵ निर्विबन्धं प्रवर्तन्ते कफपित्तानिलाः क्रमात्। (अ. ह. स. 18/25)

²⁶ पेयां विलेपीमकृतं कृतं च, यूषं रसं त्रीनुभयं तथैकम्। क्रमेण सेवेत नरोऽन्नकालान् प्रधानमध्यावरशुद्धिशुद्धः। (अ॰ हृ॰ सू॰ 18/29)

²⁷ विशेषेण तु वामयेत् । नवज्वरातिसाराधः पित्तासृग्राजयक्ष्मिणः । कुष्ठमेहापचीग्रन्थिश्लीपदोन्मादकासिनः ।। श्वासहृल्लासवीसर्पस्तन्यदोषोर्ध्वरोगिणः । (अ. हृ. सू. 18/1-2)

- *Garbhini* (Pregnancy)
- *Shranta* (Exhausted)
- *Pipasita* (Thirsty)
- *Kshudhita* (Hungry)
- *Hridroga* (Cardiac disorders)

Complications of *Vamana* therapy²⁹:

Atiyoga (excessive) of Vamana may cause –

- (i) Froth in vomitus
- (ii) Hematemesis
- (iii) Weakness
- (iv) Dryness of throat
- (v) Feeling of darkness
- (vi) Giddiness
- (vii) Vatarogas (neuro-muscular disorders)
- (viii) Fresh bleeding


Scientific observation:

Certain diseases originate due to accumulation/vitiation of phlegm/ *Kapha*. The elimination of this *dosha* will help to prevent and cure the disease.

²⁹ अतियोगे तु फेनचन्द्रकरक्तवत्।। विमतं क्षामता दाहः कण्ठशोषस्तमो भ्रमः। घोरा वाय्वामया मृत्युर्जीवशोणितनिर्गमात् (अ. हृ. सू. 18/25-26)



VAMANA PROCEDURE



VAMANA PROCEDURE

VIRECHANA (THERAPEUTIC PURGATION)

Virechana is the procedure by which the vitiated *Doshas* are eliminated through the anal route. It is the treatment of choice for *Pitta* predominant conditions³⁰.

Material and Equipments:

- Attached toilet (lavatory) is a must.
- Towels, Bed sheets etc.

Medicines:

Single drugs:

Any of the following medicines may be selected according to the condition of the patient:

Trivrit (Operculina turpethum) - root powder - 5 gm
 Aragvadha (Cassia fistula) - fruit pulp - 10 gm
 Eranda (Castor oil) - oil - 15 to 25 ml

Compound preparations:

Any of the following medicines may be selected according to the condition of the patient:

Ichhabhedi Rasa
 Kalyana Guda/ Manibhadra Guda
 Bindu Ghrita
 Hingu triguna Taila
 Avipattikara Churna
 G0-120 mg with cold water
 10-15 gm
 4-5 drops
 15-25 ml
 10-20 gms

Man power:

Ayurvedic Physician (for supervision) : 1Attendant : 1

Mode of administration/procedure

Selected patient should undergo first *Purvakarma* i.e. *Snehapana* for 3-7 days, then *Abhyanga* & *Swedana* for three days. The medicine for purgation is to be given in early morning at 6 AM preferably on empty stomach. Usually the purgation will start after three hours. Warm water may be given in small doses, when the patient feels thirsty or the urge

³⁰ अधोभागं विरेचन संज्ञकम्।। तद्वद्विरेचनं पित्ते विशेषेण तु वामयेत्। (अ. ह. सू., 18/1)

for evacuation is not felt sufficient. Cold water should be used for drinking when the preparation of *Jayaphala* is used for purgation. When the evacuation of bowel is complete as per the *lakshanas* (features) described for *Samyak Virechana*³¹ (proper purgation), the patient is advised to take complete rest. Thereafter *Samsarjana krama*³² is to be followed as per the directions of the physician. Assessment criteria of *Virechana* procedure are elaborately mentioned in the classics³³

(Jaghanya (mild)- 10 Vegas, Madhyama (moderate) - 20 Vegas, Pravara (Excellent) - 30 Vegas).

Indications³⁴:

• Gastrointestinal disorders - Constipation, *Krimi* (Worm infestation), *Kamala* (Jaundice)

• Dermatological disorders - Eczema, Allergic dermatitis etc.

Other major conditions - Pakshaghat (Hemiplegia), Jeerna Jwara (Chronic fever), Madhumeha (Diabetes), Arbuda (Tumour), Tamak Shwasa (Bronchial Asthma), Galganda (Goitre), etc.

Contraindications³⁵:

• *Navajwara* (Acute fevers)

- Krisha (Emaciated patients)
- Rajayakshma (Tuberculosis)
- Garbhini (Pregnant women)
- *Hridroga* (Cardiac problems)

सशल्यास्थापितक्रूरकोष्ठातिस्निग्धशोषिणः। (अ. ह. सू., 18/10-11)

Complications:

The complications during *Virechana* therapy may be in the form of *Ayoga* (inadequate purgation) / *Atiyoga* (excessive purgation).

Symptoms of Ayoga:

- 1. Hridaya Ashuddhi (heaviness of pericardium)
- 2. *Udara Ashuddhi* (heaviness of abdomen)
- 3. Aruchi (anorexia)
- 4. Kapha-pitta utklesha (accumulation of sputum in throat or gastric reflax)
- 5. Kandu (itching)
- 6. Daha (burning sensation)
- 7. *Pitika* (eruptions)
- 8. Peenasa (sinusitis)
- 9. Obstruction of Vata & Mala

Symptoms of Samyak Virechana³⁶

The symptoms of Samyak Virechana are opposite to Symptoms of Ayoga.

Symptoms of Atiyoga

- 1. Malena
- 2. Prolapse of rectum
- 3. Thirst (dehydration)
- 4. Giddiness
- 5. Sunken eyes

Scientific observations

This process cleans the channels by the removal of accumulated waste products, undigested material and the toxins mainly from the gut (Gastrointestinal tract). which have moved here by sudation. It enhances the appetite, power of digestion and absorption of food.

³⁶ हृत्कुक्ष्यशुद्धिररुचिरुत्क्लेशः श्लेष्मिपत्तयोः।। कण्डुर्विदाहः पिटिकाः पीनसो वातविड्ग्रहः। अयोगलक्षणम् योगो वैपरीत्ये यथोदितात्।। (अ. हृ. सू., 18/38-39)

Benefits of Samshodhana³⁷:

Samshodhana (Vamana & Virechana) procedures provide the following benefits:

- Clarity of the mind
- Strength to the sense organs
- Stability to the tissues
- Improvement of digestion
- Slowing down of Ageing process

-

³⁷ बुद्धिप्रसादं बलिमन्द्रियाणां धातुस्थिरत्वं ज्वलनस्य दीप्तिम्। चिराच्च पाकं वयसः करोति संशोधनं सम्यगुपास्यमानम्।। (अ॰ ह॰ सू॰, 18/60)

VASTI (MEDICATED ENEMA)

Vastikarma is the procedure by which the medicines in suspension form are administered through rectum or genitourinary tract using Vastiyantra³⁸ (Specific apparatus). It is the most important procedure among Panchakarma procedures and the most appropriate remedial measure for Vatadosha.

Materials and Equipments:

- Vastiputaka (Bladder or polythene bag approx. 1.5 Lt. capacity) 1
- *Vasti netra* (Nozzle) 1
- Lavatory facilities
- Others (thread, vessels, churner, heating apparatus, table/ bench, towel, hot water for bath etc.)

Medicines- usual ingredients:

- Medicated oils for *Abhyanga*
- Swedana Karma materials
- Medicated oils for Vasti
- Kwatha (Decoction) & Kalka (Paste) made from prescribed medicines –
- *Madhu* (Honey)
- Saindhava (Rock-salt)

Man Power:

Ayurvedic Physician : 1Masseur : 1

Types of *Vasti* (Classified into many ways):

According to the nature of medicine used, two types of enemas are:

- Astthapana/Kashaya/ Niruha Vasti Decoction based enema
- Anuvasana/ Sneha Vasti Oil based enema

Matra (dose) of Vasti dravyas:

It depends upon age, sex, strength (bala) of the patient and state of Doshas / disease.

³⁸ बस्तिभिर्दीयते यस्मात् तस्मात् बस्तिरिति स्मृतः (शा. उ. खं. 5-1)

Apparatus for *Vasti:*

Vasti yantra is composed of a Vastiputaka (animal bladder/polythene bag) and Vastinetra or nozzle made up of metals like gold, silver, copper, etc. (Charak Siddhi 3/7). The length of Vastinetra may be 6 to 12 fingers according to age of the patient (Sushrut Cikitsa 35/8).

1. NIRUHA VASTI/ KASHAYA VASTI (DECOCTION ENEMA):

Decoction enema is given before meals (i.e. 8-9 AM) and usually consists of

Medicated oil/ghee : 240 ml

Madhu (Honey) : 180 ml

Decoction made from prescribed drugs : 480 ml

Shatahwa kalka : 30 gm

Rock-salt : 15 gm

Preparation of Vasti dravya³⁹

Powdered rock-salt is added to honey and stirred in a clean vessel with a pestle. Oil is added to this mixture little by little and again stirred. Then paste of *Shatahwa* followed by decoction is to be added little by little quantity and mixed properly to make homogenous emulsion, and heated gently in a water bath (slightly above body temperature). This mixture is poured into a *Vastiputaka* (polythene bag/processed animal bladder) and fixed with *Vasti Netra* (tied by using thread).

Procedure⁴⁰

Having undergone *Abhyanga* and *Swedana*, the patient is advised to lie down in left lateral position. Little quantity of oil is applied on patient's anus and nozzle of *Vasti yantra*. The nozzle is gently inserted into the anal canal up to a specific length and *Vastiputaka* containing mixture is pressed with a uniform pressure. The pressure is continued till only small quantity of fluid remains in the bag (to avoid air insertion). Then the nozzle is removed gently and the patient is allowed to lie down on supine position till he feels urge to excrete.

³⁹ माक्षिकं लवणं स्नेहं कल्कं क्वाथमिति क्रमात् ।। आवपेत निरूहाणामेष संयोजने विधिः (अ॰ हृ॰ सू॰ 19/45)

⁴⁰ तलाक्तगात्रं कृतमूत्रविट्कं नातिक्षुधार्तं शयने मनुष्यम्। समेऽथवेषन्नतशीर्षक वा नात्युच्छिते स्वास्तरणो पपन्ने।। (च. सि. 3/17)

The *Vasti dravya* along with faeces normally comes out within 10 minutes when a full dose of *Niruha Vasti* is given. The maximum time specified for retention of *Vasti dravya* is 48 minutes⁴¹. After evacuation of the bowel, the patient may take hot water bath and semi solid diet.

Usually *Niruha Vastis* are not to be given alone. Wherever required, *Niruha Vasti* must be given alternatively with *Sneha Vasti*. Arrangement of *Sneha Vastis* in the beginning, *Niruha Vastis* and *Sneha Vastis* alternatively later followed by *Sneha Vastis* in the last is done in three specific patterns according to total number of *Vastis*, the severity of disease and condition of the patient etc. These are known as:

- Karma Vasti ⁴² 30 in number (12 Niruha, 18 Anuvasana)
- Kala Vasti ⁴³ 16 in number (6 Niruha, 10 Anuvasana)
- Yoga Vasti 8 in number (3 Niruha, 5 Anuvasana).

Commonly used Vasti Yogas:

- Madhutailika vasti
- Bala guduchyadi vasti
- Patolanimbadi vasti
- Vaitarana vasti

Indications⁴⁴:

- Neurological disorders Hemiplegia, Paraplegia, Sciatica, Parkinson's disease etc.
- Rheumotological disorders Gout, Rheumatoid Arthritis, Lumbago, Osteo
 Arthritis, Myalgia etc.
- Digestive disorders
- Chronic Fever
- Secondary Amenorrhea, etc.

⁴¹ आगतौ परमः कालौ मुहूर्तो मृत्यवे परम्।। (अ. ह. सू. 19/47)

⁴² प्राक्स्नेह एकः पंचान्ते द्वादशास्थापनानि च। सान्वासनानि कर्मैवं वस्तयस्त्रिंशदीरिताः।। (अ. ह. सू. 19/63)

⁴³ कालः पंचदशैकोऽत्र प्राक् स्नेहोऽन्ते त्रयस्तथा। षट् पंचवस्त्यन्तरिता योगोऽटो वस्तयोऽत्रतु।। (अ॰ हृ॰ सू॰ 19/64)

⁴⁴ शेषास्त्वास्थाप्याः विशेषतस्तु प्रधानतममित्युक्तं वनस्पति मूलच्छेदवत्।। (च. सि. 2/16)

Contraindications⁴⁵:

- *Urakshata* (Chest Injuries)
- *Krisha*(Emaciated body)
- *Amatisara* (Diarrhoea with mucus)
- *Chhardi* (Vomiting)
- Kasa (Cough)
- Shwasa (Asthma)
- *Madhumeha* (Diabetes)
- Arsha (Piles)
- Shoona Payu (Inflammed Anus)
- Kritahara (Immediately after taking food)
- Udakodara (Ascitis)
- Garbhini (Pregnant woman)

2. SNEHA VASTI (OIL ENEMA):

Administration of medicated oil through anal /genitourinary route is called *Sneha vasti*. The dosage through anal route may vary from 100 ml to 250 ml according to the *Doshik* predominance, disease condition / patient's condition etc. The usual time of administration is afternoon immediately after lunch.

Procedure:

After *Abhyanga* and *Swedana*, the patient is advised to lie down in left lateral position. The *Vastidravya* (*Sneha*) is administered in similar manner as *Niruha vasti*. As it is a retention enema, the contents should be allowed to retain inside for a minimum period of three hours and all efforts are to be done for the same. It is not harmful even though it is retained for one day.

अनास्थप्यास्त्वतिस्निग्धः क्षतोरस्को भृशं कृशः। आमातिसारी विममान् संशुद्धौदत्तनावनः ।। श्वासकासप्रसेकार्शोहिध्माध्मानाल्पवह्वनयः। शूनपायुः कृताहारो बद्धच्छिद्रोदकोदरी।। कुष्ठी च मधुमेही च मासान् सप्त च गर्मिणी। (अ. हृ. सू., 19/4-5)

Indications⁴⁶:

- Neurological & Arthritic conditions Katishoola (backaches), Gridhrasi (Sciatica) and other Vata vyadhis
- Jeerna Jwara (chronic fevers)

Contraindications⁴⁷:

- Arsha (Piles)
- *Bhagandara* (Fistula)
- *Raktapitta* (bleeding disorders)
- *Navajwara* (Acute fever)
- Pushpita (menstrual period)
- *Pandu* (Anemia)
- Kamala (Jaundice)
- *Prameha* (Diabetes)
- *Peenasa* (Sinusitis)
- Sthoola (Obese)
- Krimi (Worm infestation)
- Galganda (Thyroid disorders)
- Shlipada (Filariasis)

य एवास्थाप्यास्त एवानुवास्याः विशेषतस्तु रुक्षतीक्ष्णाग्नयः केवलवातरोगार्ताश्चः एतेषु ह्यनुवासनं प्रधानतममित्युक्तं मूलेद्रुमप्रसेकवत्।। (च. सि. 2/19)

य एवानास्थाप्यास्त एवाननुवास्याः स्युः गुरुकोष्ठश्लीपदगलगण्डापचिक्रिमिकोष्ठिनः (च. सि. 2/17)

MATRA VASTI⁴⁸:

Matra vasti is the method of administration of medicated oil in small dose, which can be given daily and is totally harm less. It is a type of *Sneha vasti* and indications are similar to *Sneha vasti*. It can be applied irrespective of age and no much precautionary measures are required. The usual dosage is 60 ml.

Indications:

- *Vyayama* (excess physical and mental exertion)
- *Madyapana* (Alcoholism)
- *Dourbalya* (Debility)
- *Vataroga* (Neurological disorders)
- Bala, Vriddha (Children & Elderly persons) etc.

Complications during Vasti Cikitsa:

The complications of *Vasti* are dealt in detail in texts (*Caraka Samhita Siddhi Sthana*) There are:


- *Doshas* (defects) of *Netra* (nozzle) 8 types
- Doshas of vasti 8 types
- Doshas of vastidata (technician) 10 types
- Snehavasti vyapat 6 types

These may result into various complications like:

- Local anal injury
- GIT symptoms like pain in abdomen, vomiting etc.
- Very rarely generalized symptoms like *murchha* (synlope), *angamarda* (bodyache) etc.

Management is done accordingly.

⁴⁸ कर्मव्यायामभाराध्वया (पा) नस्त्रीकर्षितेषु च। दुर्बले वातभग्ने च मात्रावस्तिः सदा मतः।। (च. स. सि. 4/52)



VASTI DRAVYAS



VASTI YANTRA



VASTI KARMA



VASTI KARMA

NASYA (NASAL INSUFFLATIONS)

Administration of medicines through nostrils is called *Nasya*. *Nasya* is indicated mainly in aggravated and accumulated *Doshas* of head and neck⁴⁹.

Materials and Equipments:

- Chair
- Droni/ Panchakarma table
- Gokarna (special type of vessel)
- Oil for massage
- Towel

Medicines:

Commonly used oils are-

- Dhanvantara taila
- Anu taila
- Ksheera Bala taila
- Shadbindu taila
- Medicated Powder in *Pradhamana Nasya*
- Medicated Juice in Avapida Nasya
- Medicated Smoke in *Dhooma Nasya*

Types of Nasya: 50

- 1. Snehanasya
 - (a) Marsha Nasya (b) Pratimarsha Nasya
- 2. Avapida Nasya (when Kalka/Swarasa of leaf/ fruit etc. are used)
- 3. Shirovirechana nasya (when Tikshna dravyas are used for cleansing of sinuses)
- 4. *Pradhamana nasya* (insufflations of drug-powder)

⁴⁹ औषधम् औषध सिद्धो वा स्नेहो नासिकाभ्यां दीयते इति नस्यम् ।। (सु. चि. 40/21) ऊर्ध्व जत्रुविकारेषु विशेषान्नस्यमिष्यते । नासाहि शिरसो द्वारं तेन तद्व्याप्त हन्ति तान् ।। (अ. हृ. सू. 20/1)

⁵⁰ मर्शश्च प्रतिमर्शश्च द्विधा स्नेहोऽत्र मात्राया। कल्काद्यैरवपीडस्तु स तीक्ष्णैर्मूर्द्धरेचनैः ध्मानं विरेचनश्चूर्णो (अ. हृ. सू. 20/7)

Types of Nasya (according to action):

- 1. Virechana Nasya
- 2. Brimhana Nasya
- 3. Shamana Nasya

Man power:

Ayurvedic Physician : 1Masseur : 1

Doses of Nasya:

Matra	Marsha	Avapida
Uttama matra (maximum dose)	10 drops	8 drops
Madhyam matra (medium dose)	8 drops	6 drops
Hriswa matra (mild dose)	6 drops	4 drops

Pratimarsha nasya matra: 2 drops

Time of Pratimarsha nasya 51

- 1. In the night
- 2. In the day
- 3. After food
- 4. After Vamana
- 5. After day sleep
- 6. After traveling
- 7. After exhaustion
- 8. After sexual relation
- 9. After *Siroabhyanga* (head massage)
- 10. After *Gandoosha* (gargles)
- 11. After urination
- 12. After Anjana
- 13. After defecation
- 14. After teeth cleaning
- 15. After laughing

51 निशाहर्भुक्तवान्ताहः स्वप्नाध्वश्रमरेतसाम्। शिरोभ्यंजनगण्डूषप्रस्नावांजनवर्चसाम्।। (अ. ह. सू. 20/28)

Procedure:

The patient should sit or lie down in a comfortable posture. He has to undergo gentle massage over the head, forehead and face followed by mild *Swedana*. Slightly warm oil should be instilled in the prescribed dose in each nostril. Gentle massage is to be performed on the plantar and palmar regions, shoulder and back. The patient is allowed to spit if patient feels discomfort due to oil in the throat. After completion of the procedure, oil on the face is to be wiped off and complete rest is advised to the patient. Gargling with warm water may follow *Dhoomapana* (inhalation of medicated smoke) through mouth may be given after *Nasya*.

Dose of the oil: 4-8 drops per sitting.

Duration of the treatment: 7-14 days.

Indications⁵²:

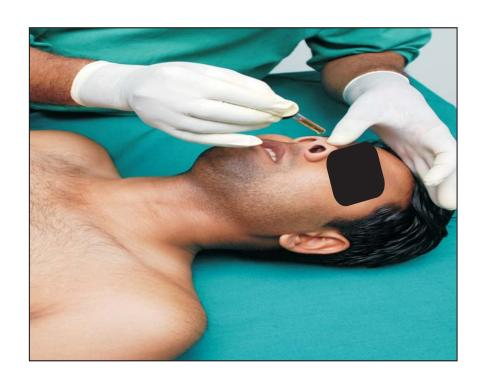
- Shirahshula (Headache)
- *Urdhwajatrugata- Roga* (E.N.T. diseases)
- Ardita (Facial paralysis)
- *Manyastambha* (Cervical spondylitis)
- *Timira* (Cataract)
- *Vyanga* (Hyper pigmentation)

Contraindications⁵³:

- Pregnancy
- Immediately after taking food, water, alcohol etc.
- *Ajeerna* (Indigestion)

52 शेषास्त्वर्हाः, विशेषतस्तु शिरोदन्तमन्यास्तम्भ केवलं विकारकरं दोषमपकर्षति। (च. सि. 2/22)

⁵³ अशिरोविरेचनार्हास्तु अजीर्णिभुक्तभक्तपीतस्नेह ------ अनश्तौदुर्दिनेचेति।। (च. सि. 2/20)



NASYA



DHOOM AFTER NASYA

ABHYANGA (MASSAGE)

Abhyanga can be defined as the procedure of application of Sneha Dravya over the body with mild pressure. Abhyanga word is derived from 'Abhi' upsarga and 'anga' dhatu. Thus taila/ghrita/vasa etc. are rubbed over the body in directions comfortable to the patient. It improves strength and alleviates Vata. Abhyanga is a type of Bahya Snehana. It can be performed as therapeutic procedure as well as preventive procedure.

Materials and Equipments:

• *Abhyanga table* - 1

• Medicated oil - 100 to 150ml

• Vessel - 200 ml. capacity

• Tissue paper/soft towel

• Green gram powder/ Medicated Snana Churna/ Medicated soap

Oils commonly used in the Abhyanga:

- Masha taila
- Narayana taila
- Dhanvantara taila
- Karpasasthyadi taila
- Ksheera bala taila

Man power:

Ayurvedic Physician : 1Masseur : 2

Procedure:

The patient is made to sit on the *Abhyanga* table with leg extended. The oil is to be heated to optimum comfortable temperature and applied over the head, ears, and soles of feet. Then the oil should be applied uniformly with mild pressure over the body by two masseurs standing on both sides of the table. Massage is to be started from scalp, head and move down to neck, upper back, shoulders, upper arms, fore arms, hands and then chest, abdomen, low back and lower limbs.

Abhyanga should be done in sitting, supine, right lateral and left lateral positions and prone position. At the end of the procedure the oil on the body is wiped off with tissue paper or towels.

Duration:

Usually 30 - 40 minutes.

Post operative procedure

Patient should take complete rest for half to one hour in a comfortable manner. Bath can be taken with hot water and medicated powder (*Snana churna*) or soap may be used to remove the oil and to clean the body. Light semisolid digestible diet may be advised after bath.

Indications:

- Neuromuscular disorders Pakshavadha (Hemiplegia), Shaishaveeya-vata (Poliomyelitis) Pangu (Paraplegia) and Gridhrasi (Sciatica)etc.
- Rheumotalogical problems- Arthritis, Lumbago etc.
- *Vriddhavastha* (Old age)
- Shirahshula (Headache)
- Angamarda (Bodyache)
- Rejuvenation of the body

Contraindications: 54

- *Navajwara* (Acute fevers)
- *Ajeerna* (Indigestion)
- *Raktapitta* (Hemorrhagic disorders)
- *Atisara* (Diarrhoea)
- Immediately after *Panchakarma*

Actions⁵⁵:

- It provides smoothness and improves luster of the skin.
- It takes care of body-exhaustion
- It controls *Vata* (Neurological disorders)
- It improves vision
- It induces sound sleep
- It strengthens the body and gives longevity

⁵⁴ वर्ज्योऽभ्यंग कफग्रस्त कृत संशुद्धयजीणिभिः।। (अ. हृ. सू. 2/9)

⁵⁵ अभ्यंगमाचरेन्नित्यं स जराश्रमवातहा । दशष्टि प्रसाद पुष्टयायुःस्वप्नसुत्वक्त्वदाढ़र्यकृत ।। शिरः श्रवण पादेषु तं विशेषेण शीलयेत् । (अ. हृ. सू. 2/8-9)

Scientific explanation:

The *Abhyanga* with oils provides stimulation to the nerves. It improves the sensory motor integration. It also gives passive exercise to the muscles thereby strengthening them. The gentle pressure used during massage relaxes the muscles.

Abhyanga also removes skin dryness and improves skin lustre.



ABHYANGA



ABHYANGA



ABHYANGA



ABHYANGA

KAYASEKA (PIZHICHIL)

Kayaseka or Pizhichil with oil is a modified form of Parisheka Sweda developed as a specialty of Kerala. Pizhichil is the process by which the body is made to perspire by means of pouring warm medicated oil in a specific manner. It is a preparatory procedure of Panchakarma which has the advantage of producing Snehana and Swedana effect at the same moment.

Materials and Equipments:

- Panchakarma Droni (Dhara table) 1
- Pillow (soft and comfortable) 1
- Cotton cloth (40X40 cms) 4 pieces
- Vessels 5 liter capacity 4 no.
- Warm water for bath
- Towel/ tissue paper to wipe the oil from the body
- Heating arrangements (stove etc.)
- Piece of cloth rolled lengthwise, to be tied around the forehead to prevent flow of oil to the eyes.

Medicines:

- Medicated oil as per the prescription of physician.
 5 to 6 liters
- Medicated oil for head
 10 ml
- Rasnadi churna 5 gms
- Gandharva hasthadi kashaya 60 ml

Man Power:

- Ayurvedic Physician : 1
- Masseurs : 2
- Attendant : 2

Procedure:

The patient should be made to sit on the *Droni* with legs extended. Cotton swab (*Taila Pichu*) is to be applied over the scalp after soaking in suitable oil and *Karnapurana* (application of oil in the ears) is to be done. The rolled cotton cloth has to be tied above the ears around the head at the level of forehead. Ears should be plugged with cotton and oil is to be applied all over the body. Gentle massage is to be performed by two masseurs attending either side of the patient.

The oil for *Kayaseka* is to be heated by keeping the vessel on a hot water bath. The temperature of oil must be comfortable to the patient. Then piece of cloth is to be dipped in the warm oil and squeezed over body with the right hand .Simultaneously gentle massage is done with left hand. The oil should flow in uniform stream from the thumb facing down wards from a height 12 to 20 cms. or as per the condition of the disease / patient. The process is to be continued in seven positions as given below.

Positions for Kayaseka:

Basically three positions Sitting, Supine and Prone are described but practically following seven positions can be followed:

1. Sitting

2. Supine

3. Left lateral

4. Prone

5. Right lateral

6. Supine

7. Sitting

Post process measures:

After *Kayaseka*, the body of the patient is to be massaged gently and oil to be wiped off with clean towel over the scalp and body. Then fresh oil is to be applied all over the body and covered with blanket or cotton cloth. Rest is advised for few minutes followed by hot water bath. *Rasnadi churna* is to be applied over the scalp and *Gandharva hasthadi kwatha* (60 ml) is to be given orally.

Duration:

The duration of the procedure may be 45 to 60 minutes and usually performed for 7, 14 or 21 days according to the condition of the disease/ patient.

Use of Oil:

It is desirable to use fresh medicated oil for *Kayaseka* every day. But as it is very costly, the same oil may be reheated, filtered and used for further three days. Another quantity of fresh oil is again to be taken and used as before for the next three days. The quantity of oil preserved after 1st and 2nd course of treatment can be used for the 7th day after heating and removing the sediments. Being completed the course of seven days; the residual oil is to be discarded.

Indications:

Neuromuscular disorders - Hemiplegia, Paraplegia, Peripheral
 Neuropathy and other Degenerative conditions,
 Muscular and Ligamentous injuries

• Orthopaedic &

Rheumatological problems - Rheumatoid Arthritis Osteoarthritis, other

Degenerative joint disorders, Contusion injuries, Post fracture stiffness of joints,

Dislocation of joints

• Rejuvenation therapy

Contraindications:

• Painful inflammatory conditions

• Acute stages of fever

Gastro intestinal problems - Diarrhoea, Digestive disorders etc,

Respiratory disorders - Cough, Breathing difficulty, Infections etc.

Dietary regimen:

Normal diet can be prescribed. For rejuvenation, meat soups can also be given.

Scientific explanation⁵⁶

This process stimulates neuromuscular system; increases the peripheral circulation, improves the functions of skin, sense organs and provides nourishment.

⁵⁶ धातूनां दृढ़तां करोति वृषतां देहाग्नि वर्णौजसा । स्थैर्यं पाटविमंद्रियस्य जरसो माधं चिरंजीवितम् ।। अस्थानां भग्नमपाकरिष नितरां दोषान् समीरादिकान् । सर्वस्नेहकृता सुखोष्ण सुभगा सर्वांगधारा नृणाम् ।। (धाराकल्प-2)



KAYASEKA (PIZHICHIL)



KAYASEKA (PIZHICHIL)

SHASHTIKA SHALI PINDA SWEDA (NAVARAKIZHI)

Shashtikashali pinda sweda also known as *Navarakizhi* is a Kerala specialty of treatment in which the whole body or any specific part is made to perspire by the application of heated medicinal rice (*Navara*) puddings externally in the form of boluses tied up in a cotton cloth⁵⁷.

Materials and Equipments:

•	Panchakarma D	roni -	. 1

• Vessels - 2 or 3

• Cotton pieces (1ft x 1 ft) - 4 no.

• Cotton thread - 2 mtrs

• Palm leaves - 8 - 10 in No.

Towel

• Hot water for bath

Medicated oils commonly used for Abhyanga:

• Mahamasha taila

• Dhanwantara taila

Ksheera bala taila

• Karpasasthyadi taila

• Ashvagandha Bala taila

Quantity required: approx.100 ml

Medicated Kwatha:

Dashamoola Kwatha/ Balamoola Kwatha – 3 litres

• Gandharva Hastadi Kwatha – 60 ml (orally)

Amalaki Kalka (paste of Emblica officinalis):

• Paste prepared after boiling in butter milk − 100 gm

⁵⁷ तिलमाषकुलत्थाम्ल घृततैलाभिषौदनैः। पायसैः कृशरैमांसैः पिण्डस्वेदं प्रयोजयेत्।। (च. सू. 14/25)

Others:

• Cows milk – 3 litres

• Shastika shali (Special variety of rice) — 300 to 500 gm

Man power:

Ayurvedic Physician : 1Masseur : 2Attendant : 2

Mode of administration/ procedure⁵⁸:

300 to 500 gm of *Shashtika shali* (specific variety of rice, which is yielded after 60 days) is cooked with 1.5 liters of milk and decoction of *Balamoola* (root of *Sida cordifolia*) or *Dashamoola*. This mixture is to be kept in four pieces of cloth to make 4 boluses. Another portion of decoction and milk of the same quantity should be mixed and heated in low temperature to dip the above boluses for warming the *Pottali* (*Kizhi*).

The patient should be properly massaged with suitable warm oil all over the body and head. The paste of *Amalaki Kalka* should be applied on the scalp. The warm *Pottalis* (*kizhi*) should be gently applied in synchronized manner by two masseurs on two sides of *droni*. They should ensure that the heat of the boluses is bearable to the patient by touching them over the dorsum of their hand. The temperature of the boluses should be maintained throughout the procedure by continuous use of four boluses. The process should be continued till the patient gets *Samyak Swinna Lakshana*⁵⁹. This process is also done in seven positions as in *Kayaseka* or as per the requirement.

_

्र (आयुर्वेदिक ट्रीटमेन्ट ऑफ केरल पृ**0** 5-6)

पंशोधितानां कुडवद्वयं—प्राक् संशोधितम् षष्टिक तंडुलानाम् बलकषाये पयसा युतत्वान् विपाचयेत् षड्गुणिते यथावत् तंडुलानाम् । पिंडान् विदध्याद् अमुनाष्टचैका खण्डेषु नूतनेषु सुसुव्रबद्धान् । विपाच्यमाने क्वथिते बलाया क्षिपेदधैनान् पयसा समेते ।। अभीक्ष्ण विक्षेपकवोष्णितैस्तैः विभ्यष्य मृदनान् यथोपदेशम् । शुभेमुहूर्ते कृतपूज्यपूजं यथोक्तस्तैलाकत तनुं मनुष्यम् ।। यामार्द्धकालेन समाप्तिमेति यथाकषायः सपस्क एषेः । तथा पचेत् तत्र मृदुक्षिपेच्च पिंडान् सुखोष्णी करणाय तेषां ऊनापनीयखिल लेपमंगायथास्वतैलार्जितसर्वगाः स्नातः सुखोष्णेन जलेन पथ्यभोजी भजेत् स्नेहविधान चर्मत्मू

⁵⁹ शीतशूलव्युपरमे स्तम्भगौरवनिग्रहे। संजाते मार्दवे स्वेदे स्वेदनाद्विरर्तिर्मता।। (च. सू. 14/13)

Post operative procedure:

At the end of the procedure, the paste of medicine remaining over the body should be scrapped off with palm leaves or in similar way and the body should be wiped off with dry soft towels. Then *Taila* swab is to be removed and *Rasnadi churna* is applied over the scalp. Medicated oil should be applied over the body and *Gandharva hasthadi kwatha* is given orally. The patient should take complete rest for at least half an hour and then take a bath with warm water.

Duration:

The total duration of the procedure may be 45 to 60 minutes. The procedure is usually performed for 7, 14 or 21 days according to the requirement.

Indications:

- Neuromuscular disorders Hemiplegia, Paraplegia, Muscular wasting
- Diseases of joints Osteoarthritis and other degenerative conditions
- Rejuvenation therapy

Contraindications:

- Acute fever
- Inflammatory and painful conditions, Myalgia
- Gastro intestinal problems like Diarrhoea, Digestive disorders etc,
- Respiratory disorders Cough, Breathing difficulty, Infections etc

Dietary regimen:

Light vegetarian diet consisting of liquids or semisolids are usually prescribed during the course of the treatment.

Scientific explanation:

By performing this procedure, massage, heat and pressure are provided to the body simultaneously with nourishment to the muscles and nerve endings.



ITEMS FOR SHASTIKA SHALI PINDA SWEDA



SHASHTIKA SHALI PINDA SWEDA

AVAGAHA SWEDA (SITZ BATH)

Avagaha sweda is a type of Swedana (sudation) in which the patient is made to sit/ lie in a tub containing medicated decoction for a certain period of time so as to give fomentation to the body⁶⁰.

Materials and Equipments:

• Bath Tub (6 ft x 2.6 ft x1.4 ft) - 1

• Vessels - 2

Decoction of medicinal plants - 40-60 litres

• Oil for *Abhyanga* - 100ml

• Towel/ tissue paper etc.

Medicines:

Usually the following Decoctions are used for this purpose

- Sahachara kwatha
- Nirgundi kwatha
- Dashamoola kwatha

Man power:

Ayurvedic Physician : 1Masseur : 2

Mode of administration/ procedure:

The patient should be massaged properly and advised to sit in the tub (containing warm decoction) for 20 to 30 minutes. It should be ensured that the lower part of the body is submerged in the decoction. To maintain continuous uniform temperature, fresh warm liquid may be added to the decoction after small intervals. After completion of this procedure, body should be wiped off. The patient should be advised to take hot water bath followed by light food. *Gandharva hastadi kwatha* is to be given afterwards for drinking. The treatment may be given for 3-7 days or as per Physician's directives based on patient / disease condition.

⁶⁰ तैरेव वा द्रवैः पूर्णे कुण्डं सर्वांगेऽनिले । अवगाह्यातुरस्तिष्ठेदर्शः कृच्छादिरूक्षु च ।। (अ. हृ. सू. 17/11)

Indications:

- Lumbo sacral pain and degenerative conditions
- Neurological problems of hip and lower limbs
- Lower gastro intestinal problems
- Urogenital problems like renal calculi, retention of urine etc.
- *Bhagandara* (Fistula-in-ano)
- Arsha (Piles)

Contraindications:

- Nava Jwara (Acute fevers)
- Atisara (Diarrhoea)
- *Prasuta* (Purpeurium)
- *Madhumeha* (Diabetes)

Dietary regimen:

Light easily digestible diet preferably liquids and semisolids.

Scientific explanation:

This is a process in which stimulation to nerves and relaxation to muscles is provided through heat and fomentation to the back, perineum, thighs and lower abdomen. It is also a local treatment for *Arsha* (piles) and *Bhagandara* (fistula).



AVAGAHA SWEDA (SITZ BATH)

UPANAHA (POULTICE)

Upanaha is one type of Swedana (sudation) in which the medicines are made in to a paste after boiling with suitable liquid and applied over a specific area. It is to be covered with Vatahara leaves and bandaged with thick cloth which can be removed after 12 hours. Acharya Chakrapani described the Upanaha sweda as of two types (i.e. Sagni, Niragni).

Materials

•	Fine powder of prescribed drugs	- 50 gms
•	Taila/ Ghrita (Medicated oil/ghee)	- 15-25 ml
•	Amla dravya (Dhanyamla/ Curd)	- 50-100 ml
•	Saindhava (Rock salt)	- 20-30 gms
•	Leaves of Eranda (Ricinus communis)	- QS
•	Thick cotton / woolen cloth	- QS
•	Vessel	- 1
•	Stirrer (Spoon)	- 1

Man power:

Ayurvedic Physician : 1Masseur : 1

Procedure⁶¹

Saindhava and powdered drugs are to be taken in a vessel along with sufficient quantity of Taila/Ghrita and $Amla\ dravya$ and then heated. This mixture is stirred continuously till it becomes thick paste. Warm oil should be applied in the area where Upanaha is to be done. Then the above paste with bearable heat should be applied. The area where the paste is applied should be covered with $Eranda\ patra$ or other prescribed leaves and bandage to be done with thick cotton cloth. This can be removed and cleaned after 8-12 hours followed by oil to be applied.

⁶¹ उपनाहो वचाकिण्होवशतह्वादेवदारुभिः। धान्यैः समस्तैर्गन्धैश्व रास्नैरण्डजटामिषैः।। उद्रिक्तलवणैः स्नेहचुक्रपयःप्लुतैः। केवले पवने, श्लेष्मसंसृष्टे सुरसादिभिः।। पित्तेन पद्मकाद्यैस्तु साल्वणाख्यैः पुनः पुनः। (अ. इ. सू. 17/2-3) रात्रौ बद्धं दिवा मुन्चेन्मुन्चेद्रात्रौ दिवाकृतम्। विदाहपरिहारार्थ, स्यात् प्रकर्षस्तु शीतले।। (च. स. सू. 14/38)

Indications:

- Headache
- Arthritis
- Bursitis
- Frozen shoulder
- Varicose vein
- Tumor
- Plantar fascitis
- Cervical spondylosis

Contraindications

- Severe inflammation of skin
- Infections

Diet:

Normal diet

Scientific observation:

It is a type of *Swedana* (sudation) that imparts heat to a specific area resulting into reduction of swelling and pain. It improves the blood circulation and thus, mobilizes the waste materials of that area.

PATRA PINDA SWEDA

Patra Pinda Sweda refers to the Swedana (sudation) performed by specially prepared bolus of medicinal leaves⁶². In this process leaves of Vatahara drugs are cut into pieces and fried with rock salt and suitable medicated oil. This hot mixture is tied in cotton cloth as boluses for application over the body.

Material and Equipments:

•	Panchakarma Droni	- 1
•	Frying pan	- 1
•	Vessels for heating	- QS
•	Gas stove	- 1

Ingredients:

•	Leaves of various nerbs (chopped into pieces)	- 1 Kg
•	Grated coconut	- 100 gms
•	Rock salt	- 15 gms
•	Lemons	- 2 No.
•	Medicated oil	- 100 ml

The leaves commonly used:

- Eranda (Ricinus communis)
- Amlika (Tamarindus indica)
- Karanja (Pongamia glabra)
- Shigru (Moringa oleifera)
- Dhatura (Datura metel)
- Arka (Calatropis procera)
- Nirgundi (Vitex Negundo)

The Medicated Kwatha:

• Gandharva hastadi kwatha – 60 ml. (orally)

⁶² ऊष्मा तूत्कारिका लोष्टकपालोपलपांसुभिः । पत्रभंगेन धान्येन करीषसिकतातुषैः ।। अनेकोपायसन्तप्तैः प्रयोज्यो देशकालतः । (अ. हृ. सू. 17/6-7)

Commonly used oils:

- Karpasasthyadi taila
- Kottamchukkadi taila
- Balaashwagandhadi taila
- Dhanwantara taila

Man power:

Ayurvedic Physician : 1Masseur : 2

Mode of administration/ procedure:

The leaves and lemon are cut into very small pieces and fried with medicated oil and rock salt in a frying pan by giving proper heat. The mixture so prepared is put into a small piece of cloth and tied up into two boluses. The bolus (*pottali*) should be gently applied in synchronized manner. This bolus is applied hot to the skin already smeared with warm medicated oil. To maintain its temperature, the bolus is intermittently kept warm by heating on the frying pan.

Post operative procedure:

At the end of the procedure, body should be wiped off with dry soft towel. *Gandharva hastadi kwatha* is to be given orally. The patient should take complete rest for at least an hour and then allowed to take bath with warm water.

Indications:

• Neuro muscular disorders - Pakshavadha (Hemiplegia), Gridhrasi (Sciatica)

• Rheumatological conditions - Arthritis due to various reasons-*Amavata*, *Sandhivata*, *Katishula*, *Avabahuka* etc.

Contraindications:

- *Taruna Jwara* (Acute fever)
- *Atisara* (Diarrhoea)
- Raktapitta (Hemorrhagic disorders)
- Twak Vikara (Infective eczema, Psoriasis etc.)

Dietary regimen:

Light diet preferably liquids and semisolids.

Scientific explanation:

It is a kind of *Swedana* (sudation) where heat, pressure and oil are applied simultaneously with some *Vatahara* drugs. So this may stimulate and strengthen neuromuscular system resulting in reduction of pain and inflammation.



INGREDIENTS FOR PATRAPINDA SWEDA



PATRA PINDA SWEDA



PATRA PINDA SWEDA

CHURNA SWEDA

Churna Sweda is a kind of *Swedana* (sudation) given by powder of various herbs made as *pottalis* (bolus) and application of these *pottalis* over the body after heating.

Material and Equipments:

Medicinal powder : 200-400 gm
 Lemon : 2-4 pieces
 Rock Salt : 15-30 gm
 Oil : 25-50 ml

• Gas stove : 1

• Others - Cotton cloth, thread, *Panchakarma Droni*, frying pan, big spoon

Medicines:

Any of the following

- Kola Kulutthadi churna
- Jatamanshyadi churna
- Tilamashadi churna

The Medicated Kwatha:

• *Gandharva hastadi kwatha* – 60 ml. (orally)

Commonly used oils:

- Karpasasthyadi taila
- Kottamchukkadi taila
- Balaashwagandhadi taila
- Dhanwantara taila

Man Power

Ayurvedic Physician : 1Masseur : 2

Mode of administration/ procedure:

Powder of medicinal plants / seeds, lemon, rock salt are mixed together and fried with medicated oil. This mixture is tied up in a cotton cloth to prepare a bolus. This bolus is heated in oil and applied with mild pressure over the body after gentle massage.

Post operative procedure:

At the end of the procedure body should be wiped off with dry soft towel. *Gandharva hastadi kwatha* is to be given orally. The patient should take complete rest for at least an hour and then allowed to take bath with warm water.

Indications:

- Neuro muscular disorders Myalgia, *Gridhrasi* (Sciatica) etc
- Rheumatological conditions- Arthritis due to various causes
- Cervical spondylitis

Contraindications:

- Acute inflammatory conditions
- Acute fevers
- Haemorrhagic disorders
- Pregnancy

Dietary regimen:

Light food preferably liquids and semisolids

Scientific explanation:

It is a kind of fomentation that stimulates nerve endings, relaxes muscles and relieves pain.

SHIRODHARA

Shirodhara is a type of *Murdha taila*⁶³ (Application of oil to the Head/ scalp), in which prescribed medicated oil/ liquid is continuously poured over the forehead and then allowed to flow over the scalp from a specific height for a certain period of time.

Material and Equipments:

- Shirodhara device −1
- *Dhara table* − 1
- Suitable liquids for *Shirodhara* 3 litres

Medicines:

Any of the following:

Oils:

- Karpasasthyadi taila
- Ksheera bala taila
- Chandanadi taila
- Dhanvantara taila
- Narayana taila.

Othor liquids:

- Buttermilk prepared with Amalaki (Emblica officinalis).
- Decoction of Yashtimadhu (Glycyrrhiza glabra)
- Milk
- Coconut water

Man Power:

Ayurvedic Physician : 1Attendant : 2

Mode of administration / procedure:

The patient is to be massaged on the head with suitable oil. In certain cases whole body massage is also done before *Shirodhara*. Patient should lie in supine position on the *Droni* with a pillow under the neck and the *Shirodhara device* is placed over the head. Its height is fixed in

⁶³ अभ्यग्ड्सेकिपचवो बस्तिश्चेति चतुर्विधम्। मूर्धतैलम् बहुगुणं तद्विद्यादुत्तरोत्तरम्।। (अ. ह. सू. 22/23)

such a way that suitably warm oil/ medicated liquids should fall from a height of 8 to 10 cm in a continuous stream of the thickness of a little finger over the forehead. The oil/ liquid poured is recollected and reheated just above the body temperature and again poured in the *Dhara Patram*. The attendant should move the vessel to both sides of the fore head so that the flow of liquid reaches both sides properly. After this process, the oil is to be wiped off and the patient is advised to take bath with medicated warm water after half an hour.

Duration:

It may be done for 7, 14 or 21 days as per the severity of the disease.

Indications⁶⁴:

- Cerebrovascular disorders Hemiplegia
- Cerebral palsy
- Facial palsy
- Headache
- Insomnia
- Cervical Spondylitis
- Anxiety Neurosis
- Other psychological disorders
- Eye diseases of neurological origin

Contraindications:

- Space occupying lesion in the brain
- Glaucoma
- Fever
- Conjunctivitis
- Inflammatory conditions of head

Dietary regimen:

Light diet, preferably semisolids and liquids

Scientific explanation:

Constant flow of liquid in a specified manner relaxes the mind, calms and tranquillizes the patients. It pacifies *Vata*.

⁶⁴ अरुंषिकाशिरस्तोददाहपाकव्रणेषु तु । परिषेकः पिचुः केशाशातस्फुटनधूपने ।। (अ. हृ. सू. 22/24)



MATERIAL FOR SHIRODHARA



MATERIAL FOR SHIRODHARA



SHIRODHARA



SHIRODHARA

SHIROLEPANA

Shirolepana is a procedure of application of paste of medicines on head for a specific period of time.

Material Required:

•	Musta (Cyperus rotundus)	10-20 gm.
•	Dried Dhatri phala (Emblica officinalis)	- 250 gm
•	Takra (Butter milk)	- 500 ml.
•	<i>Taila</i> (Suitable oil)	- 20 ml.
•	Lotus leaves	- QS
•	Rasnadi Churna (Powder of Pluchea lanceolata)	- QS

Preparation of *Takra* & Paste:

Milk is boiled with *Musta* (*Cyperus rotundus*). Curd is made from this boiled and cooled milk. *Takra* is prepared from this curd and *Amalaki* (*Emblica officinalis*) is to be soaked in *Takra* for over night. The next day paste is prepared from this mixture.

Preparation of the patient & Procedure:

The head of the patient is to be shaved and medicated oil applied over the body and scalp. Patient has to sit comfortably in a chair and *Varti* is to be tied around his head. Thereafter paste should be applied on his head with a thickness of 3 inches. At the center, a dip (trench) is made and *taila* is poured into it. Lotus leaves are to be covered on the applied paste and tied around the head. After one hour, lotus leaves and the paste should be removed. Afterwards head is to be washed and *Rasnadi Churna* is to be applied.

Man power:

Ayurvedic physician : 1Attendant : 1

Time and duration:

Morning, between 8 AM to 10 AM for one hour daily.

The course of treatment may be continued for 7 days or 14 days.

Indications: 65

- *Nidranasha* (Sleeplessness)
- Shirahshula (Headache)

⁶⁵ पित्तरक्तसमुत्थानौ शिरोरोगौ निवारयेत् शिरोलैपैः ससर्पिष्कैः परिषेकैश्चशीतलैः। क्षीरेक्षुरसधान्याम्लमस्तुक्षौद्रसिता जलैः।। (सू. उ. 26/12-13)

- Pitta Raktaja Shirorogas (Diseases of head due to vitiated Vata & blood)
- Twak Rogas (Psoriasis, Eczema etc.)

Contraindications:

Cold, Fever, Sinusitis and other inflammatory conditions.

Diet:

Normal diet

Scientific observation:

It provides tranquility to the head and brain soothes the mind and nourishes the brain cells. It is found very effective in mental retardation, loss of memory and in psychiatric problems.

SHIRO VASTI

Shiro vasti is a type of *Murdha taila*⁶⁶, in which the medicated oil is kept over the head with the help of a cap fixed for a prescribed period of time.

Material & equipments required:

•	Rexene/ leather cap (75 cm X 25 cm)	- 1
•	Black gram floor	- 25 0gms
•	Medicated oil	- 1.5 litres
•	Cotton cloth (5 cm X 60 cm)	- 2
•	Gas Stove	- 1
•	Hot water bath	- 1
•	Vessels	- 3
•	Rasnadi churna (Powder of Pluchea lanceolata)	- 5 gm
•	Arm chair	- 1

Medicated oils commonly used:

- Dhanwantara taila
- Narayana taila
- Bala taila
- Ksheerabala taila
- Chandanadi taila
- Karpasasthyadi taila

Method of administration & Procedure:

The patient is made to sit comfortably in an armed chair .The strip of cloth smeared with paste of black gram powder should be wound around the head 2 cm above the eye brows. It must be tight enough to prevent leaking of oil, but not causing any discomfort. Then the cap is to be fixed over the strip and the junctions are to be sealed with black gram paste. To seal the junctions leak free, another layer of cloth smeared with the paste is also applied over the cap.

⁶⁶ अभ्यग्ड्सेकपिचवो बस्तिश्चेति चतुर्विधम्। मूर्धतैलम् बहुगुणं तद्विद्यादुत्तरोत्तरम्।। (अ. ह. सू. 22/23)

The medicated oil heated just above the body temperature is to be slowly poured inside the cap over the head without any discomfort to the patient. The oil is to be filled up to a height of 5 cm above the scalp. Temperature of the oil (warmness) is to be maintained by replacing with warm oil at regular intervals. The process is to be continued for 45 minutes.

At the end of the procedure, the oil is to be taken out by dipping cotton piece and squeezing in a container so as to recollect the oil. After this the cap is removed and head wash is done. After wiping off the oil with clean and dry towel, *Rasnadi churna* is applied. Gentle massage is performed on shoulder, neck forehead and back.

Man Power:

Ayurvedic Physician : 1Attendant : 1

Duration and time:

The usual course of therapy is 7 days and is usually done in the afternoon or evening (between 3 and 5 PM) for an average time of 45 minutes.

Indications:

- Neurological disorders such as Hemiplegia, Facial palsy
- Numbness
- Sleeplessness
- Dryness of mouth and nose
- Eye diseases
- Severe /chronic diseases of head

Contraindications:

- Acute inflammatory conditions
- Infections

Dietary regimen:

Light diet, liquids and semisolids are preferable.

Scientific observations:

- Treatment for *Vata vikaras* of head
- Useful in neurological complaints, chronic diseases, etc.
- Strengthens the organs in the head and soothes the mind



SHIRO VASTI



SHIRO VASTI



SHIRO VASTI



SHIRO VASTI

KATI VASTI

Kati vasti is a procedure in which comfortably hot medicated oil is kept over the lumbosacral area or any adjacent part for a certain period of time with the help of a cap like hollow structure.

Material and Equipments:

Panchakarma table

Vessels

3

Spoon

1

Cotton

QS

Hot water for bath

1
Medicated oil
1 Lt.

Black gram powder

1 Kg.

Medicines:

Any of the following Medicated oils can be used:

Dashamula Kwatha for Nadi Sweda

- Karpasasthyadi taila
- Sahacharadi taila
- Masha taila
- Dhanvantara taila
- Kottumchukkadi taila.
- Mahanarayana taila

Mode of administration/ procedures:

Black gram powder is to be mixed with sufficient quantity of water to make a thick paste (dough). It is then rolled into a flat slab like structure having length of about 45 to 60 cm, thickness of 2-3 cm and height 5 cm. Selected patient should undergo *Abhyanga* (massage) all over the body and then *Nadi sweda* (Medicated steam) on the low back & legs. Patient is advised to lie down in prone position. The prepared dough is to be fixed on the lumbosacral area in a circular shape, taking care not to cause any leakage of oil.

The oil should be heated up to warmness over the water bath and poured slowly inside the ring. Its uniform temperature must be maintained throughout the process by replacing warm oil. The oil is to be kept for 30-40 minutes. After the prescribed time, oil is to be removed by dipping cotton and squeezing in a container. Dough can be removed afterwards, and the area is to be wiped off followed by cleaning with lukewarm water. Thereafter the patient is advised to

take rest. Oil used once may be filtered and reused for next two days. 4th day the oil to be used should be fresh.

Man power:

Ayurvedic physician : 1Attendants : 2

Time and duration:

30-40 minutes daily.

The course of treatment may be continued for 7 days or 14 days.

Indications:

Lumbo sacral pain
 Lumbar spondylosis, PIVD etc.

• Neuro muscular disorders - Gridhrasi (Sciatica), Katishula

Contraindications:

- Acute fever
- Acute stage of Rheumatoid arthritis
- Inflammatory or infective conditions
- Haemorrhagic disease
- Kidney disease

Dietary regimen:

Normal diet

Scientific explanation:

Keeping the medicated oil for specific period of time on the affected area may nourish the nerves, muscles and joints in the particular region. The heat of the oil also gives passive fomentation. It gives relief from symptoms.



KATI VASTI



KATI VASTI

URO VASTI

Retaining warm medicated oil on specific area of chest for a specified period of time is called *Uro Vasti*.

Material and Equipments:

• Panchakarma table - 1

Medicated oil - 500 ml

• Black gram powder - 500 gm - 1 Kg.

• Cotton gauze - QS

Medicated oil (any of the following):-

- Karpasasthyadi taila
- Panchaguna taila
- Balaashwagandhadi taila
- Bala taila
- Narayana taila
- Kottumchukkadi taila

Man Power:

Ayurvedic Physician : 1Masseur : 1

Mode of administration/ procedure;

Black gram powder is made in to dough by mixing it with water. The patient has to lie down in supine position. A trough is to be made with this dough on chest or heart region. Medicated oil has to be filled in it and retained for 30 to 40 minutes. After the specified time, the oil is to be removed with the help of cotton gauze. Thereafter, trough can be removed and oil wiped off. The patient is to be advised to take rest. Usually the procedure is done for 7 days.

Indications:

- Muscular pain/stiffness of the chest
- Chronic injury of Chest

Contraindications:

- Status asthmaticus
- Tuberculosis
- Bleeding disorders

Dietary regimen:

Normal diet

Scientific explanation;

Keeping the medicated oil for specific period of time on the affected area may nourish the nerves, muscles and joints in that particular part.



URO VASTI

AKSHI TARPANA

In this process, medicated ghee is retained over eyes for 15-20 minutes.

Material and Equipments:

• Panchakarma Droni - 1

Medicated Ghee - 50 ml
 Black gram powder - 250 gm

Medicines:

The following medicated ghee preparations are commonly used.

- Jeevantyadi Ghrita
- Patoladi Ghrita
- Triphala Ghrita

Man power:

Ayurvedic Physician : 1Attendant : 1

Procedure⁶⁷:

Black gram powder is to be made in to dough by using water. The patient is to be advised to lie down in supine position. Gentle massage is to be done on head, eyes and face. A trough is to be made with this dough around both eyes, approximately 2 cm in height around the eyes. Medicated ghee (a little below body temperature but in liquid form) is to be filled inside the trough. It is to be kept for 15-20 minutes and then the ghee is to be collected by the gauze. The face should be wiped off with clean dry towel. Thereafter eyes should be covered with the leaves of lotus or petals of rose and the patient is to be advised to sit away from the sunlight for a day. It may be done for 7 to 14 days.

⁶⁷ आतुरे शान्तरागाश्रुशूलसंरम्भदूषिके । निवाते तर्पणं योज्यं शुद्धयोर्मूर्द्धकाययोः ।। काले साधारणे प्रातः सायं वोत्तानशायिनः । (अ. ह. सू. 24/3)

Indications⁶⁸:

- Ophthalmological conditions
- Xeropthalmia
- Optic nerve atrophy

Contraindications:

Conjunctivitis

Scientific explanation:

This process may nourish the structures in the eyes. It strengthens the optic nerve.

⁶⁸ नयने ताम्यति स्तब्धे शुष्के रुक्षेऽभिघातिते । वातिपत्तातुरे जिह्मे शीर्णपक्ष्माविलेक्षणे ।। कृच्छ्रोन्मीलशिराहर्षशिरोत्पाततमोऽर्जुनैः । स्यन्दमन्थान्यतोवात वातपर्यायशुक्रकैः ।। (अ. हृ. सू. 24/1-2)



AKSHI TARPANA



AKSHI TARPANA

PASHCHAT KARMA (POST OPERATIVE REGIMEN)

The patient should take complete rest for an equal period of time for which he has undergone the therapeutic procedure. *Pashchat Karma* is done as the patient requires to regain the strength of *Dhatus* and to come to normalcy.

Peyadi Samsarjana Krama⁶⁹ is to be followed in all cases undergone Panchakarma procedures i. e., liquids, semisolids and solid diet is given successively. The patient should use hot water for all purposes and should observe Brahmacharya (Celibacy) during Pashchat Karma. Sleeping in day time is to be avoided and proper sleep in the night is to be maintained. Natural urges should not be controlled forcibly. The patient should be free from physical and mental exertion and should not be exposed to smoke, excess cold, sun rays, wind etc. Traveling, sitting idle for a long time and talking in a high voice are to be avoided. Soft and low pillows are to be used. Gandharva hastadi kwatha is usually given for Vatanulomana during the course of therapy. Rasayana Chikitsa may be administered to the patient after this period.

Some of the important *Rasayanas* (10-15 gm twice daily) used are:

- Chyavanprasha
- Agastya Haritaki
- Sukumara Rasayana
- Brahma Rasayana
- Naarsimha Rasayana

Single Rasayana / Vajikarana drugs:

- Vardhamana Pippali
- Lashuna Kalpa
- Shilajatu
- Ashwagandha
- Masha Atmagupta Rasayana
- Musali

9 भोज्योऽन्नं मात्रया पास्यन् श्वः पिबन् पीतवानपि ।

द्रवोष्णमनभिष्यन्दि नातिस्निग्धमसंकरम् ।। ऊष्णोदकोपचारी स्याद्ब्रह्मचारी क्षपाशयः । न वेगरोधी व्यायामक्रोधशोकिहमातपान् ।। प्रवातयानयानाध्वभाष्यात्यासनसंस्थितीः । नीचात्युच्चोपधानाहः स्वप्नधूमरजांसि च ।। यान्यहानि पिबेत्तानि तावन्त्यन्यान्यपि त्यजेत् । सर्वकर्मस्वयं प्रायो व्याधिक्षीणेषु च क्रमः ।। (अ. ह. स. 16/25-28)

LIST OF ESSENTIAL EQUIPMENTS REQUIRED FOR SETTING UP OF A PANCHAKARMA THEATRE

1)	Massage table (Wooden/ Fibre)	:	2	Length: 7 feet Width: 3 feet Height: 2.5 feet
2)	Panchakarma Droni (Dhara Droni)	:	2	Length: 9 feet Width: 2.5 feet Height: 2.5 feet
3)	Shirodhara Vessels	:	2	Stainless steel vessels 3 litre capacity
4)	Vasti Netra (disposable)	:	30 no.	
5)	Nasya applicator/ dropper	:	2	
6)	Geyser	:	1	
7)	Hot fomentation instruments (Steam chamber)	:	2	
8)	Leather Cap (for ShiroVasti)	:	2	
9)	Gas Stove/heating apparatus	:	2	
10)	Tub (for Avagaha sweda)	:	2	
11)	Small vessels, Spoons	:	4	

NB: Automated instruments may also be used as per the availability.



PANCHAKARMA DRONI

MEDICINES COMMONLY USED IN PANCHAKARMA THERAPY

TAILAS (OILS)

- 1. Anu taila
- 2. Bala Guduchyadi taila
- 3. Chandanadi taila
- 4. Chandanabala Lakshadi taila
- 5. Dashamoola taila
- 6. Dhanwanthara taila
- 7. Eranda taila
- 8. Karpasasthyadi taila
- 9. Kottamchukkadi taila
- 10. Ksheerabala taila
- 11. Lakshadi taila
- 12. Mahamashadi taila
- 13. Mahanarayana taila
- 14. Nirgundyadi taila
- 15. Prabhanjana taila
- 16. Prasarini taila
- 17. Sahacharadi taila
- 18. Saindhavadi taila
- 19. Shadbindu taila
- 20. Tila taila (Sesame oil)
- 21. Pinda taila

CHURNAS/ AVALEHA/ RASA

(Powders/ Confectionery/ Herbomineral preparations)

- 1. Jatamansyadi Churna
- 2. Dashamula Kwatha Churna
- 3. Kottamchukkadi Churna
- 4. Madanaphaladi Churna
- 5. Upanaha Churna
- 6. Kalyanaka Avaleha
- 7. Ichchhabhedi Rasa
- 8. Gandharva Hastadi Kwatha Churna
- 9. Rasnadi Churna

OTHERS

1.	Balamula (Root of Sida cordifolia)
2.	Nirgundi (Vitex negundo)
3.	Amalaki churna (Emblica officinalis)
4.	Dhatura (Datura metel)
5.	Musta (Cyperus rotundus)
6.	Trivrit (Operculina turpethum)
7.	Aragwadha (Cassia fistula)
8.	Goghrita (Ghee)
9.	Saindhava lavana (Rock salt)
10.	Madhu (Honey)
11.	Shatawha (Anethum sowa)
12.	Leaves of Karanja (Pongamia pinnata), Shigru (Moringa oleifera), Arka (Calotropis procera), Eranda (Ricinus comunis), Amlika (Tamarindus indica), Padmaka (Nelumbo nucifera) etc.
13.	Vacha (Acorus calamus)
14.	Mudga and Masha Churna (Green and black gram powder)
15.	Shashtika Shali Dhanya (a variety of rice yield after sixty days)
16.	Takra (Butter milk)
17.	Dugdha (Milk)
18.	Narikela jala (Coconut water)

ANNEXURE - I

SPECIFICATIONS OF PANCHAKARMA THEATRE

In the existing hospitals, there should be separate wards for males and females to carry out the various *Panchakarma* procedures as per following details:

MALE PANCHAKARMA SECTION : 1 Snehan Kaksha (Room) 14 ft x 12 ft

1 Swedan Kaksha (Room) 14 ft x 12 ft

1 Vasti Kaksha (Room) 10 ft x 10 ft

1 Shirodhara Kaksha (Room) 10 ft x10 ft

FEMALE PANCHAKARMA

SECTION : 1 Snehan Kaksha (Room) 14 ft x 12 ft

1 Swedan Kaksha (Room) 14 ft x 12 ft

1 Vasti Kaksha (Room) 10 ft x 10 ft

1 Shirodhara Kaksha (Room) 10 ft x10 ft

SPECIAL PRIVATE ROOM

ARRANGEMENT : At least 4

O.P.DEPARTMENT : 300 sq. ft

DISPENSING AND PHARMACY UNIT : 400 sq. ft

KITCHEN AND CANTEEN : 800 sq. ft

LABS FOR INVESTIGATION : Routine Biochemical and

Hematological investigation

OFFICE AND RECORD SECTION : As per requirement

ANNEXURE - II

STAFF REQUIRED FOR PANCHAKARMA SPECIALITY CENTER

1.	Medical Superintendent MD (Ay.) in <i>Kayachikitsa (Panchakarma)</i> With 10-12 years experience in the profession	1
2.	Panchakarma specialist (Male) MD (Ay.)	1
3.	Panchakarma specialist (Female) MD (Ay.)	1
4.	Resident Medical Officers	2
5.	Male Masseurs (Panchakarma technicians)	4
6.	Female Masseurs (Panchakarma technicians)	4
7.	Staff nurses (Round the clock)	5
8.	Kitchen staff	3
9.	Cleaning services	4
10.	Pharmacist	3
11.	Record keeper	1

SOME PANCHAKARMA CENTRES IN INDIA

- 1. Central Government Health Scheme Ayurvedic Hospital, Lodhi Road, New Delhi.
- 2. Central Research Institute for *Panchakarma*, Cheruthuruthy, Kerala.
- 3. Central Research Institute for Ayurveda, Road No. 66, Punjabi Bagh, New Delhi.
- 4. Dept. of Kayachikitsa, Faculty of Ayurveda, Institute of Medical Sciences, B.H.U., Varanasi.
- 5. Government Ayurvedic College, Tripunithura.
- 6. Government Ayurvedic College, Trivandrum.
- 7. Institute for Post Graduate Training and Research, Gujarat Ayurveda University, Jamnagar.
- 8. Kerala Ayurveda Pharmacy and Nursing Home, Alwaye, Kerala.
- 9. Keraleeya Ayurveda Samajam Shoranur, Kerala.
- 10. Maniben Ayurveda Hospital, Ahmedabad.
- 11. National Institute of Ayurveda, Madhav Vilas, Amer Road, Jaipur, Rajasthan.
- 12. Sitaram Ayurveda Health Centre, Press club Road, Trichur.
- 13. Vaidyaratanam Aushadhasala & Nursing home Taikkattussay, Ollur Trichur Dist. Kerala.
- 14. Vasudeva Vilasam Nursing Home, Trivandrum.
- 15. Aryavaidyashala, Kottakala Post, Mallapuram Distt., Kerala.
- 16. Holy Family Hospital, Okhala Road, Jamia Nagar, New Delhi.
- 17. Moolachand Khairati Ram Hospital, Lajapata Nagar, New Delhi.
- 18. Aryavaidyashala Kottakala, Ayurvedic Hospital and Research Centre, 18X-19X, Institutional Area, Karkarduma, Delhi-110092.

ACKNOWLEDGEMENT

We express our heartfelt gratitude to Dr. G.S. Lavekar, Director General, CCRAS for his valuable guidance and encouragement to complete this small piece of work. His kind consideration for publishing this script has enabled the readers to get this knowledge. He has been a constant source of inspiration for accomplishing this job. He took personal interest in the photography required for the book. His time to time guidance, directions and support proved to be a boon to us.

We are highly indebted to Dr. M. M. Padhi, Deputy Director (tech) for his valuable support and suggestions given for the book and the photography. We also thank Dr. Prem Kishore and Dr. G. Veluchamy, Former Directors, CCRAS, who inspired us to initiate this work and gave us guidelines to write this informative book. We thank Dr.M.M.Padhi (DDT), Dr. Sharda Ota RO (Ay), Dr. G. Venkateshwaralu RO (Ay) and Dr. M.M.Sharma RO (Ay) for editing this book.

We also thank the Panchakarma staff of CRIA, New Delhi- Shri Nain Singh, Shri Kaanchhi Singh, Smt. Dhanmati Rawat and Smt. Kanta Devi who rendered all help and support for photography.

From:

Dr. T. V. Menon Ex-Assistant Director (Ay.)

Dr. (Mrs.) Bharti Assistant Director (Ay.)